

CLARK COUNTY SOLID WASTE DISTRICT

Outline for today

2018 Annual Report

Solid Waste District Background Environmental Enforcement - Sheriff Department and Health District Specialty Recycling - Paint, HHW, Tires, Etc. Recycling Drop Off Stations Education

About the Solid Waste District



OUR MISSION

- The District is a County agency
- Our mission is to ensure that Clark County residents and businesses have access to comprehensive solid waste services
- We provide environmental education and assistance to support community waste reduction programs and services

OUR STAFF

- Full-time staff includes our Program Manager (Bonnie Martens);
 Program Specialist (Sam Perin), and Recycling Facility Manager (John Haughey)
- Part-time staff includes our **Director** (Chuck Bauer); **Office Assistant** (Linda Mitchell), and **Recycling Operations Workers** (Noah Mast, Howard Bard)
- We contract services with the County Sheriff's Office (two Deputies) and the Combined Health District

Health District

Inspection, Licensing and Enforcement



Enforcement

Illegal Dumping


456
Complaint calls

239 Cleanups

111Investigations

3 Arrests





PRIDE Progam

Providing Responsibilities for Inmates through Duties to the Environment

131
Tons of trash
picked up

906
Trash bags
township rds

9,264
Hours of service



Specialty Recycling

1602 W. Main Street, Springfield, Ohio

47
Tons TVs and electronics

20/4
Tons of paint/HHW

2,100+Customers

Newly acquired

1620 W. Main Street

2/6,000
Acre site/sq. ft. building

\$145K
Purchase, demo,
and reno



GREAT AMERICAN CLEANUP BEAUTIFUL VOLUNTEER - CALL 937-521-2020 MARCH 1 - MAY 31 Silin Waste Digitite

Education

Keep Clark County Beautiful Skit, Billboards, and a new approach for 2019

8/1,079 Skits/Children

3
District owned billboards

1 New approach for 2019

Community

Keep Clark County Beautiful

8
Groups used the cleanup trailer

1,280

Volunteers helped the GAC

1Sunflower field grown





Community

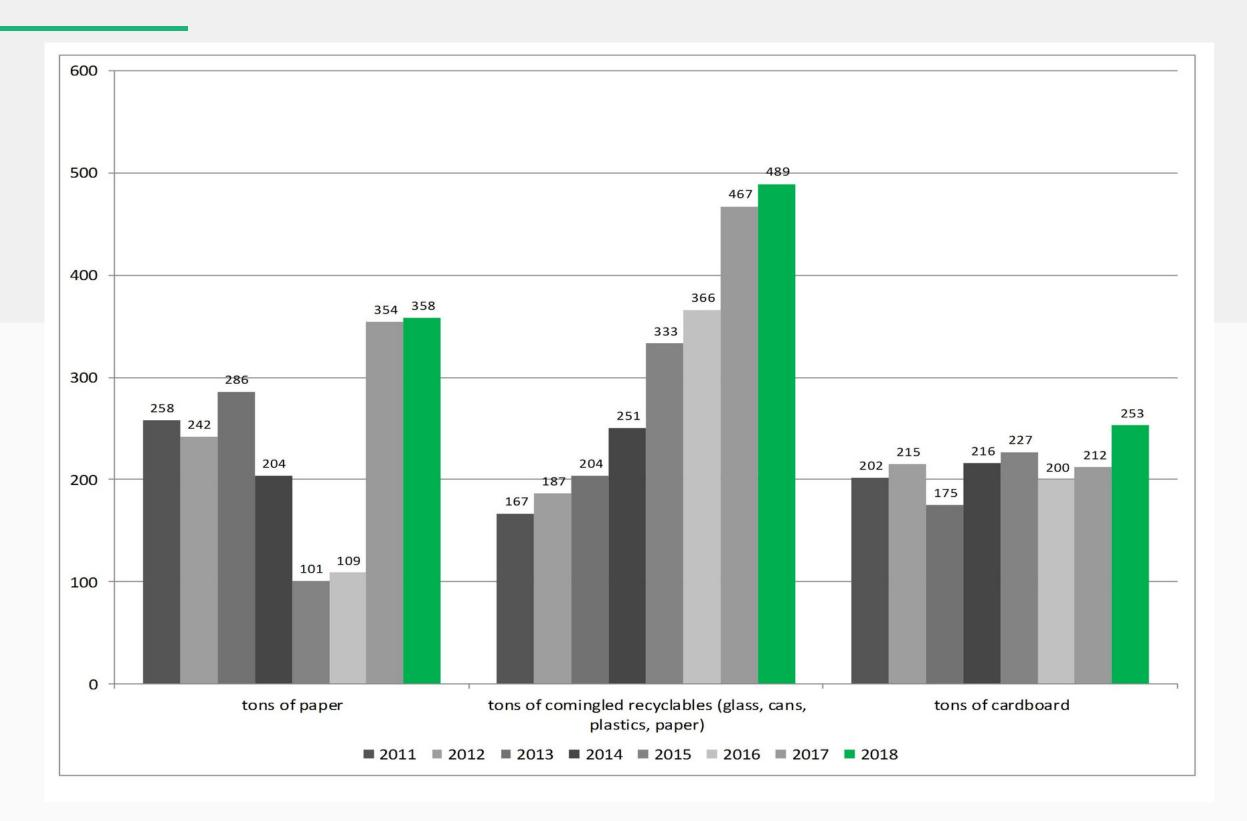
Public outreach

5+ Community Events

3 NTPRD programs 20+
Groups borrowed clearstreams

NUMBERS

Drop-off recycling performance



5/1,528

Recycling drop-off stations/ dumpsters emptied/yr

- 1. 1602 W. Main Street, Springfield
- 2. Home Road, Springfield
- 3. Northridge
- 4. Mad River Township
- 5. Old Columbus Rd and SR 54

489/253

tons of mixed recyclables/cardboard collected

>25%

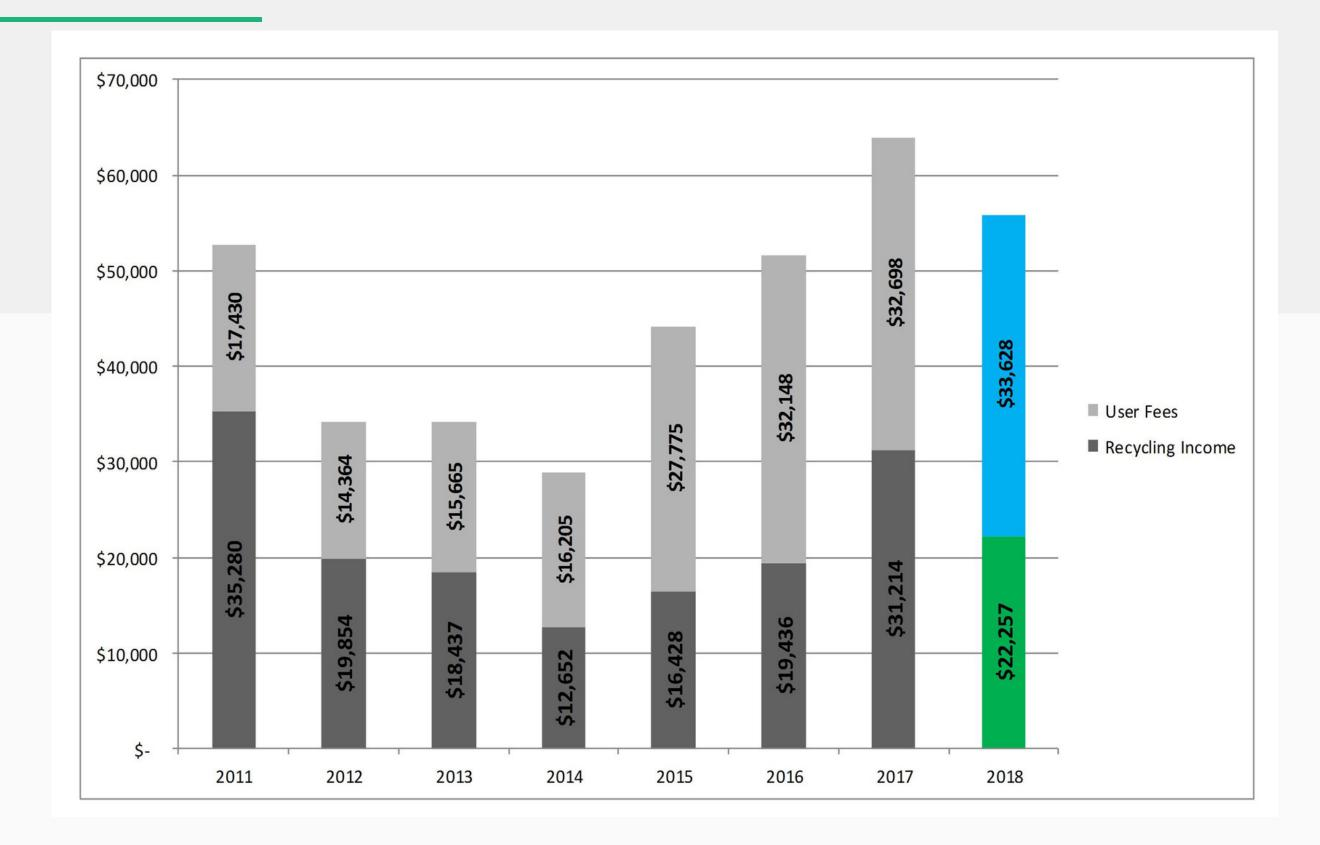
State goal for residential-commercial recycling rate

41.8%/66,000

Residential-commercial recycling rate/tons recycled

NUMBERS

Non-generation fee income



NUMBERS

Fund Balances and Activity

Year	Annual Revenue	Annual Expense	Rev-Expense	End of Year Fund Balance
2013	\$ 897,396	\$ 782,330	\$ 115,066	\$ 566,255
2014	\$ 854,416	\$ 764,562	\$ 89,854	\$ 656,109
2015	\$ 859,815	\$ 792,733	\$ 67,082	\$ 723,191
2016	\$ 857,216	\$ 773,667	\$ 83,549	\$ 806,740
2017	\$ 918,618	\$ 808,582	\$ 110,036	\$ 916,776
2018 (pass through grant)	\$ 913,618 \$ 125,000	\$ 874,099	\$ 39,217	\$ 955,993 \$ 125,000

SOLID WASTE DISTRICT PLAN

2019 - 2033

>92%

The District's updated solid waste plan was ratified with approval of over 92% of the District's population.

